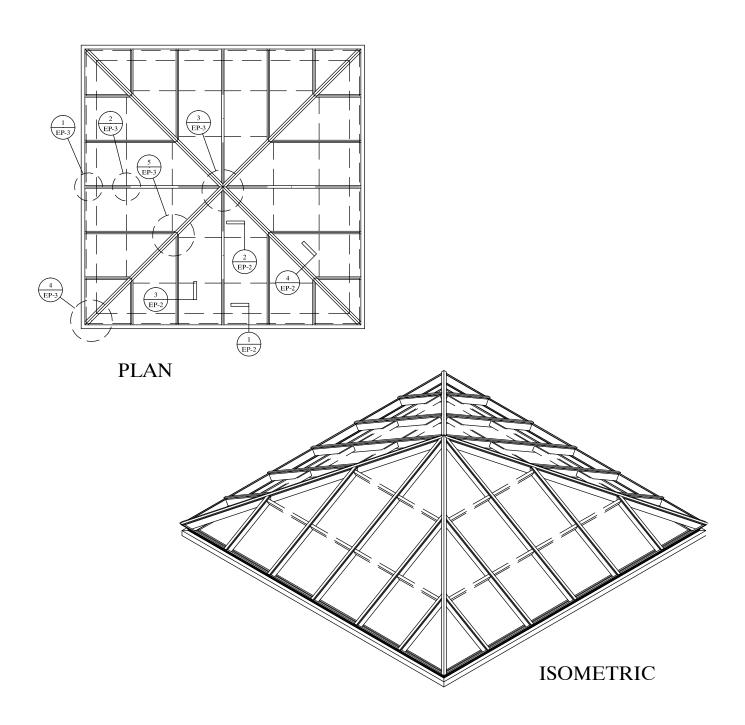
POLY. SYSTEMS: THE EDGE HYBRID PYRAMID



THE EDGE Pyramids are generally three or four triangular planes of glazing joined by hips to form a peaked skylight. Almost any variation of this basic definition is available. Panel width can vary from 1'-4" to 5'-0". The wider the panel width, the more economical the skylight.

Super Sky can integrate vertical glazing below the sill in one product system, with single source responsibility for skylight design, engineering, fabrication, and installation.

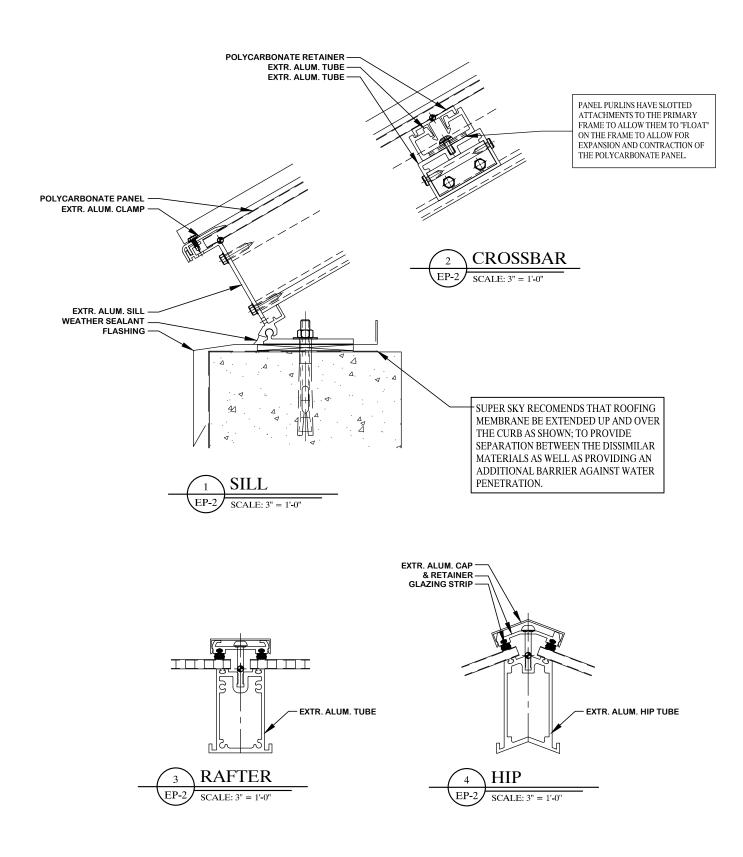


SUPER SKY PRODUCTS ENTERPRISES, LLC www.supersky.com

10301 N. Enterprise Drive Mequon, Wisconsin 53092 Phone: 262.242.2000 Fax: 262.242.7409

POLY. SYSTEMS: THE EDGE HYBRID PYRAMID

(Note, framing size will be determined per design load criteria)





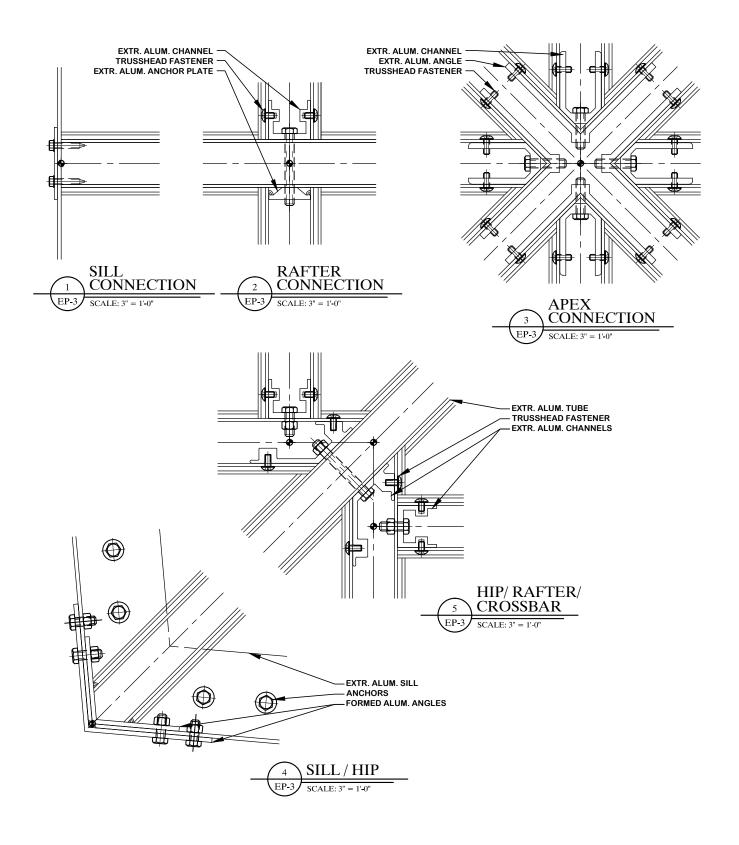


EP-2

10301 N. Enterprise Drive Mequon, Wisconsin 53092 Phone: 262.242.2000 Fax: 262.242.7409

POLY. SYSTEMS: THE EDGE HYBRID PYRAMID

(Note, framing size will be determined per design load criteria)





SUPER SKY PRODUCTS ENTERPRISES, LLC www.supersky.com

10301 N. Enterprise Drive Mequon, Wisconsin 53092 Phone: 262.242.2000 Fax: 262.242.7409