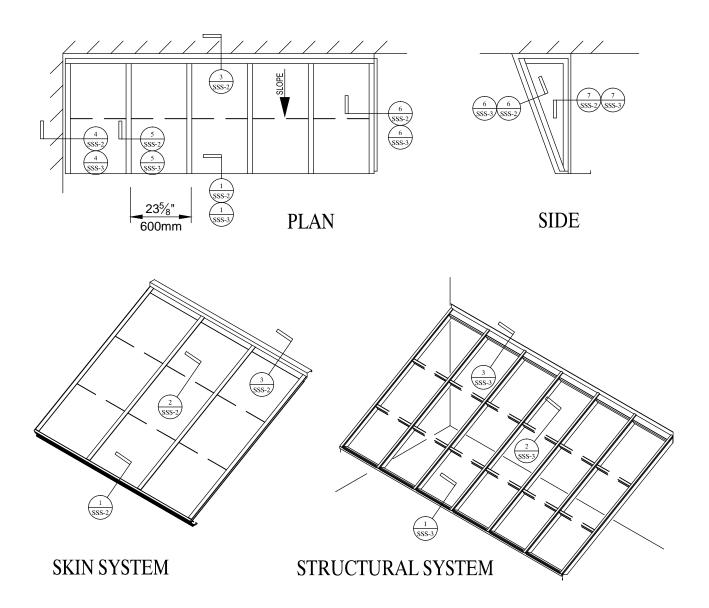
POLY. SYSTEMS: STANDING SEAM SINGLE SLOPE

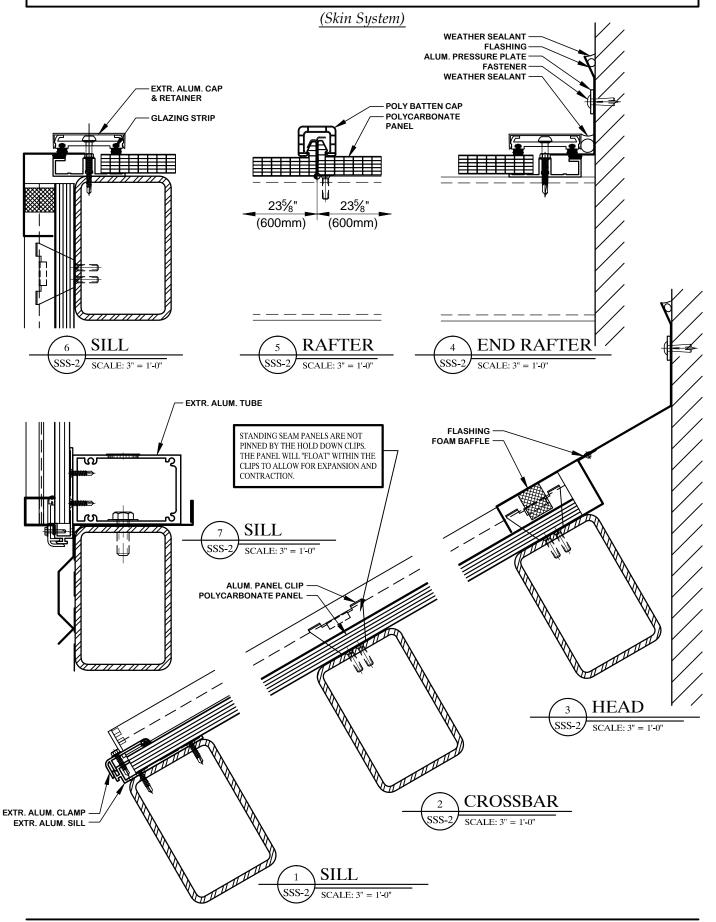


Standing Seam Single Slope skylights generally are one plane of glazing, although two or more planes can be joined by hips or valleys, or turn into the vertical plane with a "knee". Single slopes can also have vertical end walls. Single slopes will be made with panels that run continuous from head to curb for all lengths up to 39'-0". Standing Seam panel width is $23\frac{5}{8}$ " (600mm).

Super Sky can integrate vertical glazing below the sill in one product system with single source responsibility for skylight design, engineering, fabrication, and installation.



POLY. SYSTEMS: STANDING SEAM SINGLE SLOPE



SUPER SKY PRODUCTS ENTERPRISES, LLC

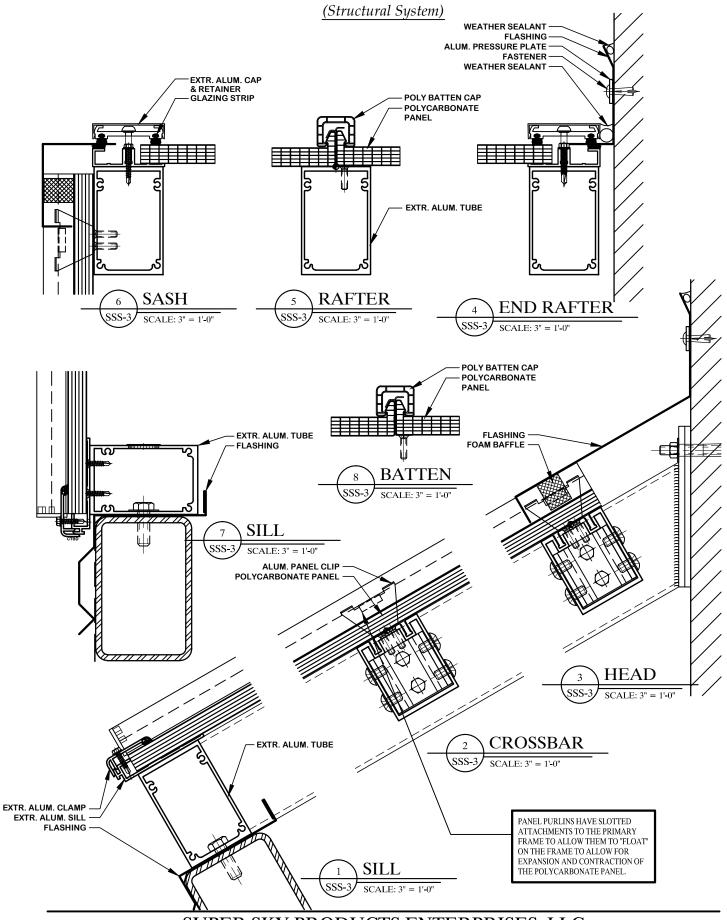
www.supersky.com

10301 N. Enterprise Drive Mequon, Wisconsin 53092

Phone: 262.242.2000 Fax: 262.242.7409



POLY. SYSTEMS: STANDING SEAM SINGLE SLOPE





www.supersky.co 2301 N. Enterprise Drive Pho

Phone: 262.242.2000 Fax: 262.242.7409